A Recommender System

John Urbanic Parallel Computing Scientist

Pittsburgh Supercomputing Center

Copyright 2020

Obvious Applications

We are now advanced enough that we can aspire to a serious application. One of the most significant applications for some very large websites (Netflix, Amazon, etc.) are recommender systems.

"Customers who bought this product also bought these."

"Here are some movies you might like..."

As well as many types of targeted advertising. However those of you with less commercial ambitions will find the core concepts here widely applicable to many types of data that require dimensionality reduction techniques.

Let's go all Netflix

Netflix once (2009) had a \$1,000,000 contest to with just this very problem⁽¹⁾. We will start with a similar dataset. It looks like:

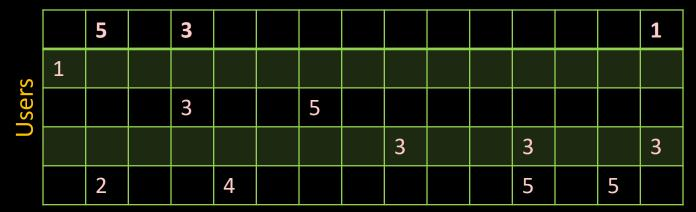
Movie Dataset (Movie ID, Title, Genre): 31,Dangerous Minds (1995),Drama 32,Twelve Monkeys (a.k.a. 12 Monkeys) (1995),Mystery |Sci-Fi |Thriller 34,Babe (1995),Children |Drama

Ratings Dataset (User ID, Movie ID, Rating, Timestamp): 2,144,3.0,835356016 2,150,5.0,835355395 2,153,4.0,835355441 2,161,3.0,835355493

We won't use the genres or timestamp fields for our analysis.

Starting Point

What we are given is a large, and very sparse, list of ratings for users:



Movies

Objective

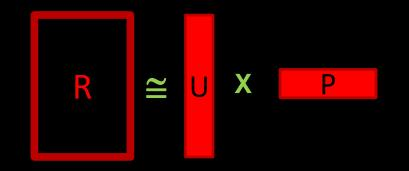
For any given user we would like to use their ratings, in combination with all the existing user ratings, to determine which movies they might prefer. For example, a user might really like *Annie Hall* and *The Purple Rose of Cairo* (both Woody Allen movies, although our database doesn't have that information). Can we infer from other users that they might like *Zelig*? That would be finding a latent variable. These might also include affinities for an actor, or director, or genre, etc.

	3	5	2	3	5	2	4	3	1	4	3	1	3	2	1
S	1	4	1	3	2	1	3	2	5	5	3	4	3	4	1
Jsers	1	3	5	3	3	5	5	4	2	2	2	5	4	3	3
	4	1	2	4	2	3	5	2	3	1	1	3	1	2	3
	2	2	4	1	4	4	3	5	1	2	4	5	2	5	4

Movies

Lossy Compression Becomes Approximate Solution

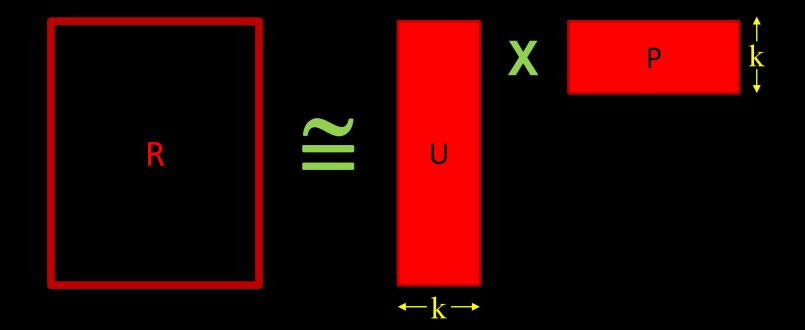
The process of compressing this matrix to a reasonable size is also going to provide us a means to construct its missing members.



We are going to approximate our given, sparse, R matrix as the product of two smaller matrices. You can consider them a *user feature matrix* and an *product feature matrix*. *This approximation is also going to smooth out the zeros and in the process give us our projected ratings*.

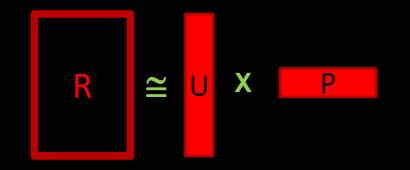
Matrix Factorization

There are different ways to decompose a matrix. We will approximate this matrix as the product of two smaller matrices. The rank, k, of the new matrices will determine how accurate this approximation will be.



Why are we getting this two-for-one?

This provides an excellent introduction to a profound perspective on Machine Learning.



One way of thinking about learning is that we are compressing everything we know about the world into a smaller representation. Sometimes, but not usually, this can be seen explicitly.

You can do this too.

Let's say you worked in a 1990's video store, but had never heard of Steven Spielberg. If you paid careful attention to the rental records you might notice that many people that rented *E.T.* also rented *Raiders of the Lost Ark* and *Jaws* and *Close Encounters* and *Jurassic Park*. So if a customer told you they really enjoyed an Indiana Jones movie, you might suggest they try *Jurassic Park*. All without knowing who the director was. You have inferred a hidden connection (latent effect).

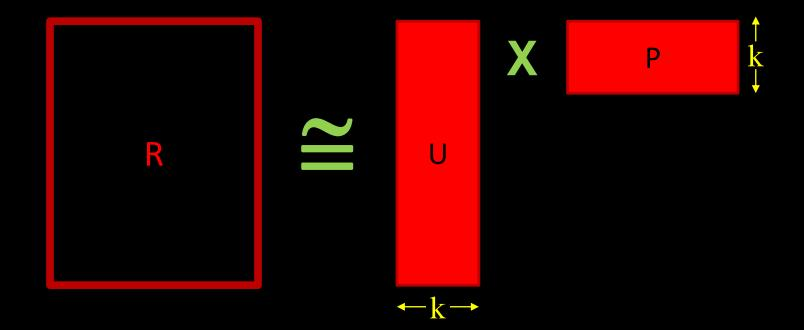
One can imaging many such hidden categories in our movie data: actors, genres, release dates, etc.

You can also imagine that the renters themselves possess these preferences hidden in their own data. Without it being explicitly noted, we might easily see that Mary likes documentaries and Joe loves movies with Cher.

We are thinking of reduced ways to represent these people ("likes documentaries") vs. the raw data!

Matrix Factorization

The rank k can now also be thought of as the number of *latent effects* we are incorporating. But it will not be as intuitively explicit as a simple category, and we will have to investigate an optimal size for this parameter.



Defining our error

In ML, defining the *error* (or *loss*, or *cost*) is often the core of defining the objective solution. Once we define the error, we can usually plug it into a canned solver which can minimize it. Defining the error can be obvious, or very subtle, or have multiple acceptable methods.

Clustering: For k-means we simply used the geometrical distance. It was actually the sum of the squared distances, but you get the idea.

Image Recognition: If our algorithm tags a picture of a cat as a dog, is that a larger error than if it tags it as a horse? Or a car? How would you quantify these?

Recommender: We will take the Mean Square Error distance between our given matrix and our approximation as a starting point.

Mean Square Error plus Regularization

We will also add a term to discourage *overfitting* by damping large elements of U or P. This is called *regularization* and versions appear frequently in error functions.

Error = $|R - UxP|^2 + \lambda$ (Penalty for large elements)

The notation means "sum the squares of all the elements and then take the square root".

You may wonder how we can have "too little" error – the pursuit of which leads to overfitting. Think back to our clustering problem. We could drive the error as low as we wanted by adding more clusters (up to 5000!). But we weren't really finding new clusters. Variations of this phenomena occur throughout machine learning.

Overfitting

One solution is to keep using higher order terms, but to penalize them. These *regularization hyperparameters* that enable our solution to have good *generalization* will show up again in our workshop, and throughout your machine learning endeavors.

Think of this as Occam's Razor for machine learning.

Mean Square Error plus Regularization

Here is exactly our error term with regularization. MLLIB scales this factor for us based on the number of ratings (this tweak is called ALS-WR).

Error = $|R - UxP|^2 + \lambda(|U|^2 + |P|^2)$

The notation means "sum the squares of all the elements and then take the square root".

Additionally, we need to account for our missing (unrated) values. We just zero out those terms. Here it is term-by-term:

Error = $\sum_{l,j} w_{l,j} (R_{l,j} - (UxP)_{ij})^2 + \lambda(|U|^2 + |P|^2)$ $w_{l,j} = 0$ if $R_{l,j}$ is unknown

Note that we now have two hyperparameters, k and λ , that we need to select intelligently.

Alternating Least Squares

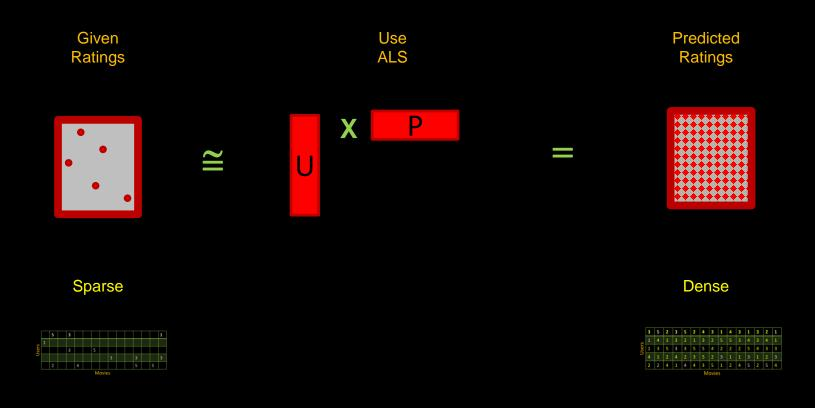
To actually find the U and P that minimize this error we need a solving algorithm.

SGD, a go-to for many ML problems and one we will use later, is not practical for billions of parameters, which we can easily reach with these types of problems. We are dealing with *Users X Items* elements here.

Instead we use Alternating Least Squares (ALS), also built into MLLIB.

- Alternating least squares cheats by holding one of the arrays constant and then doing a classic least squares fit on the other array parameters. Then it does this for the other array.
- This is easily parallelized.
- It works well with sparse inputs. The algorithm scales linearly with observed entries.

Here Is Our Plan



Training, Validation and Test Data

We use the training data to create our solution, the UxP matrix here.

The validation data is used to verify we are not overfitting: to stop training after enough iterations, to adjust λ or k here, or to optimize the many other *hyperparameters* you will encounter in ML.

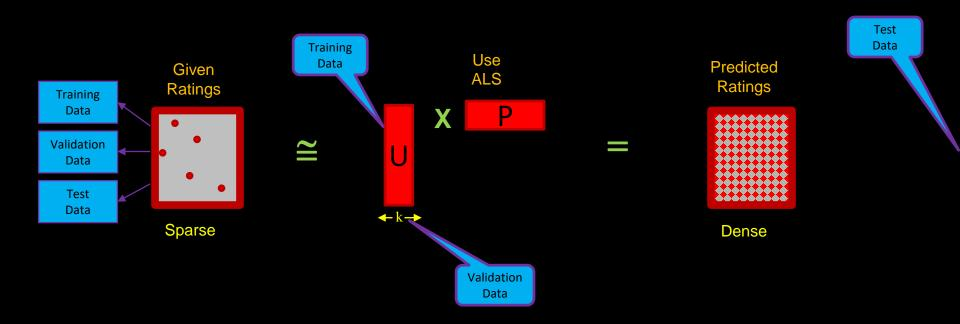
The test data must be saved to judge our final solution.

Reusing, or subtly mixing, the training, validation and t confusion.

What proportions of your data to use for each of these and validation might want to start by copying from similar work or exa cross-validation of the second start by copying from similar work or exa cross-validation of the second start by copying from similar work or exa cross-validation of the second start by copying from similar work or exa cross-validation of the second start by copying from similar work or exa cross-validation of the second start by copying from similar work or exa cross-validation of the second start by copying from similar work or exa cross-validation of the second start by copying from similar work or exa cross-validation of the second start by copying from similar work or exa cross-validation of the second start by copying from similar work or exa cross-validation of the second start by copying from similar work or exa cross-validation of the second start by copying from similar work or exa cross-validation of the second start by copying from similar work or exa cross-validation of the second start by copying from similar work or exa cross-validation of the second start by copying from similar work or exa cross-validation of the second start by copying from similar work or exa cross-validation of the second start by copying from similar work or exa cross-validation of the second start by copying from similar work or exa cross-validation of the second start by copying from start by c

There are techniques to sliceand-cycle share the training and validation data, called *cross-validation*. Don't try this with the test data!

Where does our data come into play?

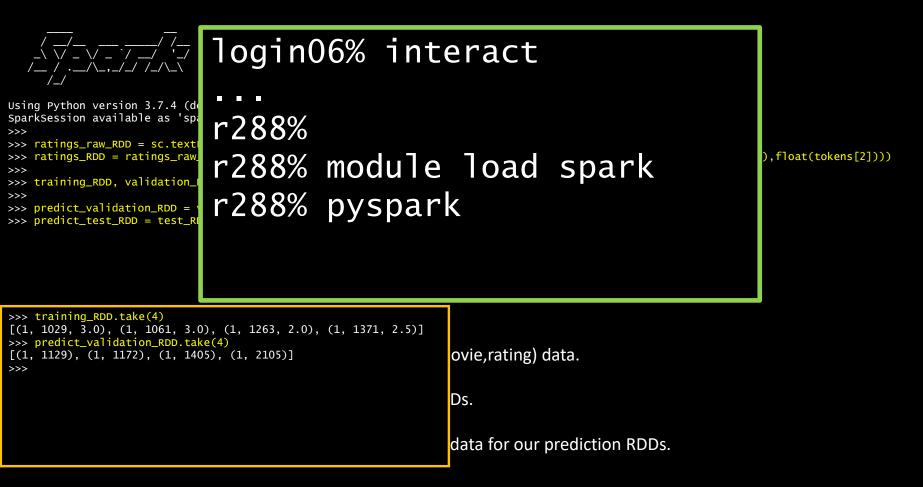


Let's Build A Recommender

We have all the tools we need, so let's fire up PySpark and create a scalable recommender. Our plan is:

- 1. Load and parse data files
- 2. Create ALS model
- 3. Train it with varying ranks (k) to find reasonable hyperparameters
- 4. Add a new user
- 5. Get top recommendations for new user

Building a Recommender



```
/__/_______///_____///___
_\ \/__/___//__//__/ '__/
/__/.__/\_,_///_/\_\ version 1.6.0
Using Python version 2.7.5 (default, Nov 20 2015 02:00:19)
SparkContext available as sc, HiveContext available as sqlContext.
>>>
>>> ratings_raw_RDD = sc.textFile('ratings.csv')
>>> ratings_RDD = ratings_raw_RDD.map(lambda line: line.split(",")).map(lambda tokens: (int(tokens[0]),int(tokens[1]),float(tokens[2])))
>>>
>>> training_RDD, validation_RDD, test_RDD = ratings_RDD.randomSplit([3, 1, 1], 0)
>>>
>>> predict_validation_RDD = validation_RDD.map(lambda x: (x[0], x[1]))
>>> predict_test_RDD = test_RDD.map(lambda x: (x[0], x[1]))
>>>
>>>
>>> from pyspark.mllib.recommendation import ALS
>>> import math
>>>
>>> seed = 5
>>> iterations = 10
>>> regularization = 0.1
>>> trial_ranks = [4, 8, 12]
>>> lowest_error = float('inf')
```

```
>>> ratings_raw_RDD = sc.textFile('ratings.csv')
>>> ratings_RDD = ratings_raw_RDD.map(lambda line: line.split(",")).map(lambda tokens: (int(tokens[0]),int(tokens[1]),float(tokens[2])))
>>>
>>> training_RDD, validation_RDD, test_RDD = ratings_RDD.randomSplit([3, 1, 1], 0)
>>>
>>> predict validation RDD = validation RDD.map(lambda x: (x[0], x[1]))
>>> predict_test_RDD = test_RDD.map(lambda x: (x[0], x[1]))
>>>
>>>
>>> from pyspark.mllib.recommendation import ALS
>>> import math
>>>
>>> seed = 5
>>> iterations = 10
>>> regularization = 0.1
>>> trial ranks = [4. 8. 12]
>>> lowest error = float('inf')
>>>
>>> for k in trial_ranks:
      model = ALS.train(training_RDD, k, seed=seed, iterations=iterations, lambda_=regularization)
>>>
      #Coercing ((u,p),r) tuple format to accomodate join
>>>
      predictions_RDD = model.predictAll(predict_validation_RDD).map(lambda r: ((r[0], r[1]), r[2]))
>>>
      ratings_and_preds_RDD = validation_RDD.map(lambda r: ((r[0], r[1]), r[2])).join(predictions_RDD)
>>>
      error = math.sgrt(ratings_and_preds_RDD.map(lambda r: (r[1][0] - r[1][1])**2).mean())
>>>
      print ('For k=',k,'the RMSE is', error)
>>>
      if error < lowest_error:</pre>
>>>
          best k = k
>>>
          lowest error = error
>>>
>>>
For k= 4 the RMSE is 0.9357038861004305
For k = 8 the RMSE is 0.9438612625240242
For k= 12 the RMSE is 0.9390638322819614
>>>
>>> print('The best rank is size', best_k)
The best rank is size 4
```

Run our ALS model on various ranks to see which is best.

```
>>> for k in trial_ranks:
      model = ALS.train(training_RDD, k, seed=seed, iterations=iterations, lambda_=regularization)
>>>
      #Coercing ((u,p),r) tuple format to accomodate join
>>>
      predictions_RDD = model.predictAll(predict_validation_RDD).map(lambda r: ((r[0], r[1]), r[2]))
>>>
      ratings_and_preds_RDD = validation_RDD.map(lambda r: ((r[0], r[1]), r[2])).join(predictions_RDD)
>>>
      error = math.sqrt(ratings_and_preds_RDD.map(lambda r: (r[1][0] - r[1][1])**2).mean())
>>>
      print ('For k=',k,'the RMSE is', error)
>>>
      if error < lowest error:
>>>
          best_k = k
>>>
           <u>lowest_error = error</u>
>>>
>>>
For k = 4 the RMSE is 0.9357038861004305
For k = 8 the RMSE is 0.9438612625240242
For k = 12 the RMSE is 0.9390638322819614
```

```
The ALS.train() routines gives us:

>>> model.predictAll(predict_validation_RDD).take(2)

[Rating(user=463, product=4844, rating=2.7640960482284322), Rating(user=380, product=4844, rating=2.399938320644199)]

To do the "RMS error" math, we want elements with a (Given, Predicted) value for each (User, Movie) key:

>>> ratings_and_preds_RDD.take(2)

[((119, 145), (4.0, 2.903215714486778)), ((407, 5995), (4.5, 4.604779028840272))]

So the next two lines get us from here to there.
```

```
>>> for k in trial_ranks:
      model = ALS.train(training_RDD, k, seed=seed, iterations=iterations, lambda_=regularization)
>>>
      #Coercing ((u,p),r) tuple format to accomodate ioin
>>>
      predictions_RDD = model.predictAll(predict_validation_RDD).map(lambda r: ((r[0], r[1]), r[2]))
>>>
      ratings_and_preds_RDD = validation_RDD.map(lambda r: ((r[0], r[1]), r[2])).join(predictions_RDD)
>>>
      error = math.sqrt(ratings_and_preds_RDD.map(lambda r: (r[1][0] - r[1][1])**2).mean())
>>>
      print ('For k=',k,'the RMSE is', error)
>>>
      if error < lowest error:
>>>
          best_k = k
>>>
           <u>lowest_error = error</u>
>>>
>>>
For k = 4 the RMSE is 0.9357038861004305
For k = 8 the RMSE is 0.9438612625240242
For k = 12 the RMSE is 0.9390638322819614
```

```
>>> model.predictAll(predict_validation_RDD).map(lambda r: ((r[0], r[1]), r[2])).take(2)
[((463, 4844), 2.7640960482284322), ((380, 4844), 2.399938320644199)]
That map gets us to a pair RDD with [ (User,Movie), rating ] format.
Now do this with the validation RDD:
>>> validation_RDD.take(2)
[(1, 1129, 2.0), (1, 1172, 4.0)]
>>> validation_RDD.map(lambda r: ((r[0], r[1]), r[2])).take(2)
[((1, 1129), 2.0), ((1, 1172), 4.0)]
```

```
>>> for k in trial_ranks:
      model = ALS.train(training_RDD, k, seed=seed, iterations=iterations, lambda_=regularization)
>>>
      #Coercing ((u,p),r) tuple format to accomodate ioin
>>>
      predictions_RDD = model.predictAll(predict_validation_RDD).map(lambda r: ((r[0], r[1]), r[2]))
>>>
      ratings_and_preds_RDD = validation_RDD.map(lambda r: ((r[0], r[1]), r[2])).join(predictions_RDD)
>>>
      error = math.sqrt(ratings_and_preds_RDD.map(lambda r: (r[1][0] - r[1][1])**2).mean())
>>>
      print ('For k=',k,'the RMSE is', error)
>>>
      if error < lowest error:
>>>
          best_k = k
>>>
           <u>lowest_error = error</u>
>>>
>>>
For k = 4 the RMSE is 0.9357038861004305
For k = 8 the RMSE is 0.9438612625240242
```

```
For k= 12 the RMSE is 0.9390638322819614
```

```
To collect rating values for common (User,Movie) keys calls for a join()
Data before join:
>>> predictions_RDD.take(2)
[((463, 4844), 2.7640960482284322), ((380, 4844), 2.399938320644199)]
>>>
>>> validation_RDD.map(lambda r: ((r[0], r[1]), r[2])).take(2)
[((1, 1129), 2.0), ((1, 1172), 4.0)]
Results of join:
>>> ratings_and_preds_RDD.take(2)
[((119, 145), (4.0, 2.903215714486778)), ((407, 5995), (4.5, 4.604779028840272))]
```

```
>>> for k in trial_ranks:
      model = ALS.train(training_RDD, k, seed=seed, iterations=iterations, lambda_=regularization)
>>>
      #Coercing ((u,p),r) tuple format to accomodate join
>>>
      predictions_RDD = model.predictAll(predict_validation_RDD).map(lambda r: ((r[0], r[1]), r[2]))
>>>
      ratings\_and\_preds\_RDD = validation\_RDD.map(lambda r: ((r[0], r[1]), r[2])).join(predictions\_RDD))
>>>
      error = math.sqrt(ratings_and_preds_RDD.map(lambda r: (r[1][0] - r[1][1])**2).mean())
>>>
      print ('For k=',k,'the RMSE is', error)
>>>
      if error < lowest error:
>>>
          best_k = k
>>>
           <u>lowest_error = error</u>
>>>
>>>
For k = 4 the RMSE is 0.9357038861004305
For k = 8 the RMSE is 0.9438612625240242
For k = 12 the RMSE is 0.9390638322819614
>>>
>>> print('The best rank is size', best_k)
The best rank is size 4
>>>
>>> model = ALS.train(training_RDD, best_k, seed=seed, iterations=iterations, lambda_=regularization)
>>> predictions_RDD = model.predictAll(predict_test_RDD).map(lambda r: ((r[0], r[1]), r[2]))
>>> ratings_and_preds_RDD = test_RDD.map(lambda r: ((r[0], r[1]), r[2])).join(predictions_RDD)
>>> error = math.sgrt(ratings_and_preds_RDD.map(lambda r: (r[1][0] - r[1][1])**2).mean())
>>> print ('For testing data the RMSE is %s' % (error))
For testing data the RMSE is 0.9406803213698973
```

This is our fully tested model (smallest dataset). These results were reported against the test_RDD.

Adding a User



Let's get some predictions...

>>>

>>> movies_raw_RDD = sc.textFile('movies.csv')

>>> movies_RDD = movies_raw_RDD.map(lambda line: line.split(",")).map(lambda tokens: (int(tokens[0]),tokens[1]))

>>>

>>> new_user_rated_movie_ids = map(lambda x: x[1], new_user)

>>> new_user_unrated_movies_RDD = movies_RDD.filter(lambda x: x[0] not in new_user_rated_movie_ids).map(lambda x: (new_user_ID, x[0]))
>>> new_user_recommendations_RDD = updated_model.predictAll(new_user_unrated_movies_RDD)

>>> new_user_unrated_movies_RDD.take(3)
[(0, 1), (0, 2), (0, 3)]
>>> new_user_recommendations_RDD.take(2)
[Rating(user=0, product=4704, rating=3.606560950463134), Rating(user=0, product=4844, rating=2.1368358868224036)]

Let see some titles

```
>>>
>>> product_rating_RDD = new_user_recommendations_RDD.map(lambda x: (x.product, x.rating))
>>> new_user_recommendations_titled_RDD = product_rating_RDD.join(movies_RDD)
>>> new_user_recommendations_formatted_RDD = new_user_recommendations_titled_RDD.map(lambda x: (x[1][1],x[1][0]))
>>>
>>> top_recomends = new_user_recommendations_formatted_RDD.takeOrdered(10, key=lambda x: -x[1])
>>> for line in top_recomends: print (line)
(u'Maelstr\xf6m (2000)', 6.2119957527973355)
(u'"King Is Alive'. 6.2119957527973355)
(u'Innocence (2000)', 6.2119957527973355)
(u'Dangerous Beauty (1998)', 6.189751978239315)
(u'"Bad and the Beautiful', 6.005879185976944)
(u"Taste of Cherry (Ta'm e guilass) (1997)", 5.96074819887891)
(u'The Lair of the White Worm (1988)', 5.958594728894122)
(u"Mifune's Last Song (Mifunes sidste sang) (1999)". 5.934820295566816)
(u'"Business of Strangers', 5.899232655788708)
>>>
>>> one_movie_RDD = sc.parallelize([(0, 800)]) # Lone Star (1996)
>>> rating_RDD = updated_model.predictAll(one_movie_RDD)
>>> rating RDD.take(1)
[Rating(user=0, product=800, rating=4.100848893773136)]
```

Looks like we can sort by value after all!

Behind the scenes takeOrdered() just does the key/value swap and SortByKey that we previously did ourselves.

>>> new_user_recommendations_titled_RDD.take(2)
[(111360, (1.0666741148393921, u'Lucy (2014)')), (49530, (1.8020006042285814, u'Blood Diamond (2006)'))]
>>> new_user_recommendations_formatted_RDD.take(2)
[(u'Lucy (2014)', 1.0666741148393921), (u'Blood Diamond (2006)', 1.8020006042285814)]

Exercises

1) We noticed that out top ranked movies have ratings higher than 5. This makes perfect sense as there is no ceiling implied in our algorithm and one can imagine that certain combinations of factors would combine to create "better than anything you've seen yet" ratings.

Maybe you have a friend that really likes Anime. Many of her ratings for Anime are 5. And she really likes Scarlett Johansson and gives her movies lots of 5s. Wouldn't it be fair to consider her rating for *Ghost in the Shell* to be a 7/5?

Nevertheless, we may have to constrain our ratings to a 1-5 range. Can you normalize the output from our recommender such that our new users only sees ratings in that range?

2) We haven't really investigated our convergence rate. We specify 10 iterations, but is that reasonable? Graph your error against iterations and see if that is a good number.

3) I mentioned that our larger dataset does benefit from a rank of 12 instead of 4 (as one might expect). The larger datasets (ratings-large.csv and movies-large.csv) are available to you in ~training/LargeMovies. Prove that the error is less with a larger rank. How does this dataset benefit from more iterations? Is it more effective to spend the computation cycles on more iterations or larger ranks?